JPS ELECTRICITY STATISTICS (2006 -2010)

ELECTRICITY GENERATION (MWh)

	2006	2007	2008	2009	2010p
Steam & Slow Speed Plants	1,543,881	1,671,219	1,701,220	1,725,785	1,673,386
Gas Turbines Plants	988,487	968,888	1,016,117	1,001,221	968,752
Hydro	166,255	159,819	158,205	140,118	151665
JPS Net Generation	**2,698,623**	**2,799,926**	**2,875,542**	**2,867,124**	**2,793,803**
JPS Purchases	1,344,431	1,278,844	1,257,658	1,346,899	1,346,496
Total Net Generation	**4,043,054**	**4,078,770**	**4,133,200**	**4,214,023**	**4,140,299**
Losses	*939,523*	*903,564*	*1,006,735*	*980,869*	*902,116*

ELECTRICITY SALES (MWh)

Category	2006	2007	2008	2009	2010p
Rate 10 (Residential)	1,096,595	1,075,120	1,032,181	1,091,901	1,106,955
Rate 20 (General Service)	643,598	659,523	650,425	670,030	673,471
Rate 40 (Power Service)	757,209	771,338	748,893	777,591	750,289
Rate 50 (Large Power)	500,246	567,435	584,791	594,626	602,248
Rate 60 (Street Light)	65,669	66,421	69,407	70,388	71,029
Other	24,655	24,185	27,609	26,875	31,240
TOTAL	**3,087,972**	**3,164,022**	**3,113,306**	**3,231,411**	**3,235,232**

AVERAGE RATE CHARGE (JA¢/kWh)

Category	2006	2007	2008	2009	2010p
Rate 10 (Residential)	1,783.41	1,652.36	1,783.41	2,257.98	2,730.43
Rate 20 (General Service)	1,699.36	1,832.13	1,832.13	2,337.95	2,790.58
Rate 40 (Power Service)	1,376.01	1,510.73	1,510.73	1,908.95	2,335.35
Rate 50 (Large Power)	1,232.40	1,373.03	1,373.03	1,750.73	2,153.32
Rate 60 (Street Light)	1,376.01	1,972.59	1,972.59	2,531.94	3,063.57
Other	847.33	1,219.50	1,219.50	1,484.80	1,778.58

Notes:
(1) p - preliminary

Source:
Jamaica Public Service Co. Ltd.

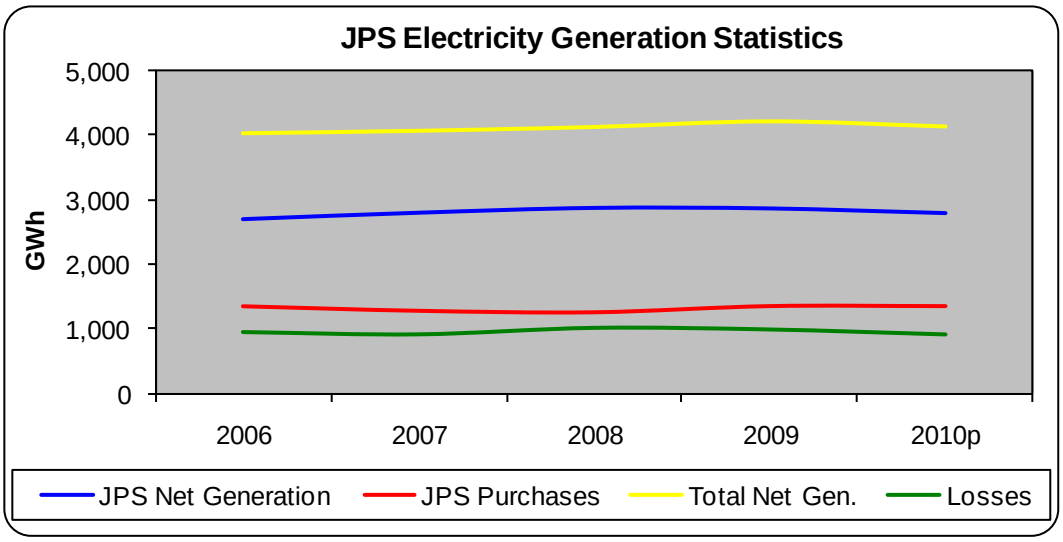

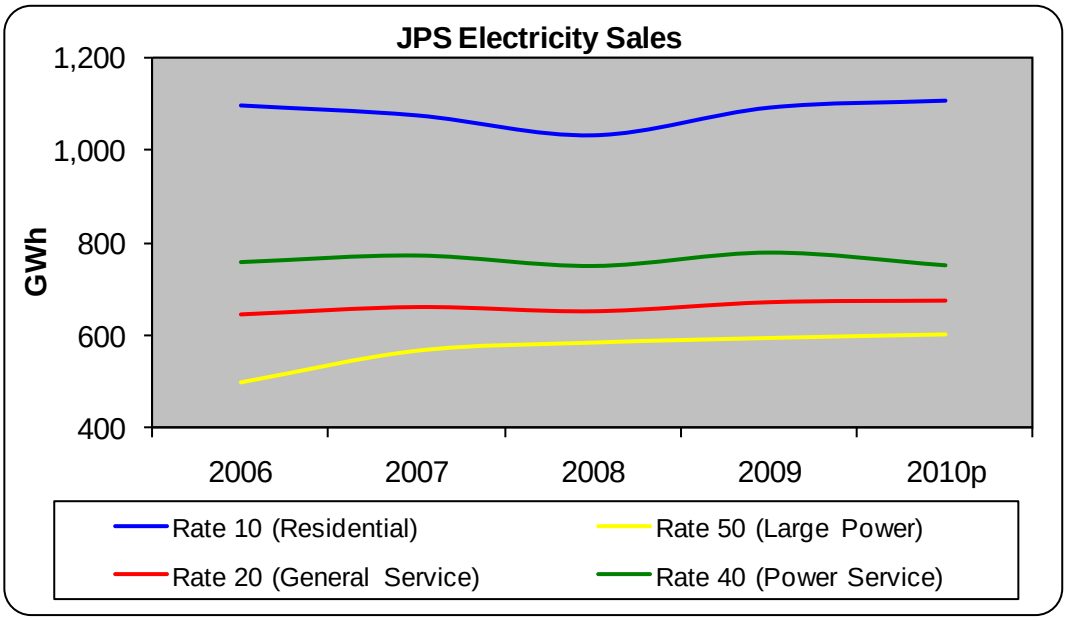

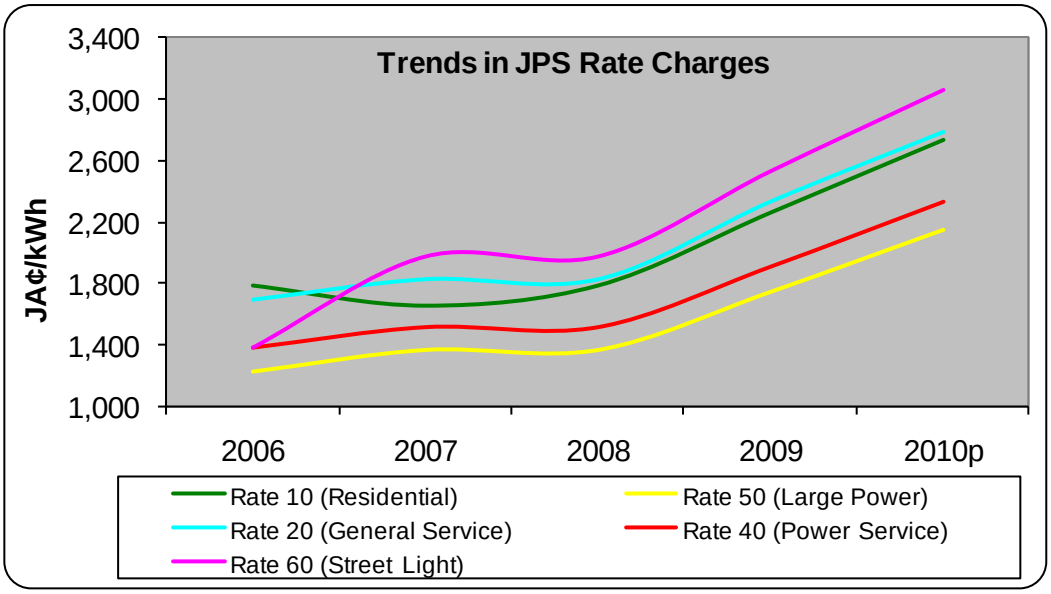

Prepared by the Energy Economics and Planning Unit, Ministry of Energy and Mining, 2011